
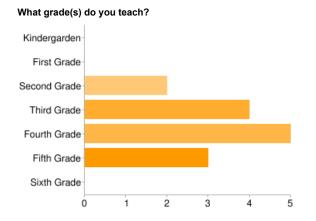
# 162 responses

# Summary <u>See complete responses</u>



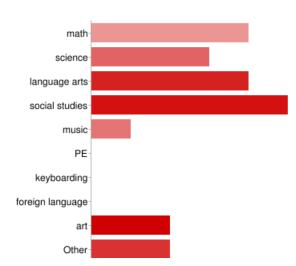
# **Teacher Questions**



| Kindergarden | 0 | 0%  |
|--------------|---|-----|
| First Grade  | 0 | 0%  |
| Second Grade | 2 | 22% |
| Third Grade  | 4 | 44% |
| Fourth Grade | 5 | 56% |
| Fifth Grade  | 3 | 33% |
| Sixth Grade  | 0 | 0%  |
|              |   |     |

People may select more than one checkbox, so percentages may add up to more than 100%.

#### What subject(s) do you teach?

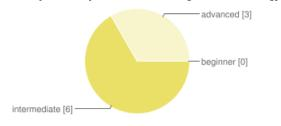


| 4 | 44%                                  |
|---|--------------------------------------|
| 3 | 33%                                  |
| 4 | 44%                                  |
| 5 | 56%                                  |
| 1 | 11%                                  |
| 0 | 0%                                   |
| 0 | 0%                                   |
| 0 | 0%                                   |
| 2 | 22%                                  |
| 2 | 22%                                  |
|   | 3<br>4<br>5<br>1<br>0<br>0<br>0<br>2 |

People may select more than one checkbox, so percentages may add up to more than 100%.

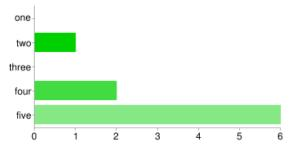


What do you feel is your level of knowledge about technology?



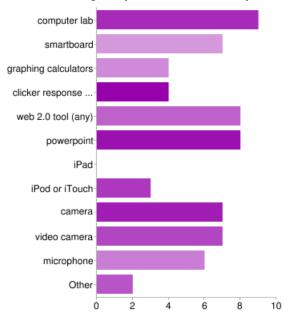
| beginner     | 0 | 0% |
|--------------|---|----|
| intermediate | 6 | 4% |
| advanced     | 3 | 2% |
|              |   |    |

#### How many days a week do you include technology in your classroom lessons?



| one   | 0 | 0% |
|-------|---|----|
| two   | 1 | 1% |
| three | 0 | 0% |
| four  | 2 | 1% |
| five  | 6 | 4% |

### Check the following tools you have access to within your school:

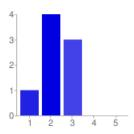


| computer lab            | 9 | 100% |
|-------------------------|---|------|
| smartboard              | 7 | 78%  |
| graphing calculators    | 4 | 44%  |
| clicker response system | 4 | 44%  |
| web 2.0 tool (any)      | 8 | 89%  |
| powerpoint              | 8 | 89%  |
| iPad                    | 0 | 0%   |
| iPod or iTouch          | 3 | 33%  |
| camera                  | 7 | 78%  |
| video camera            | 7 | 78%  |
| microphone              | 6 | 67%  |
| Other                   | 2 | 22%  |

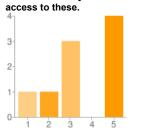
People may select more than one checkbox, so percentages may add up to more than 100%.

Select how many times a week (on average) you use web 2.0 tools. Leave blank if you do not have access to these.

| 1 | 1 | 1% |
|---|---|----|
| 2 | 4 | 2% |
| 3 | 3 | 2% |



Select how many times a week (on average) do you use computers or the computer lab for classes? Leave blank if you do not have



| 1 | 1 | 1% |
|---|---|----|
| 2 | 1 | 1% |
| 3 | 3 | 2% |
| 4 | 0 | 0% |
| 5 | 4 | 2% |
|   |   |    |

0

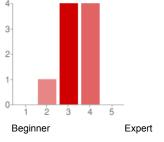
0

0%

0%

# Teaching Museum Box

How knowledgeable did you feel about teaching Museum Box to your students? (Rate yourself from 0 to 5)



| 1 - Beginner | 0 | 0% |
|--------------|---|----|
| 2            | 1 | 1% |
| 3            | 4 | 2% |
| 4            | 4 | 2% |
| 5 - Expert   | 0 | 0% |
|              |   |    |

0

6

2

1

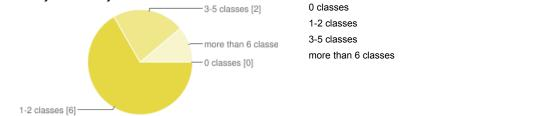
0%

4%

1%

1%

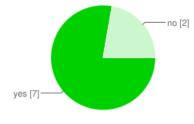
How many classes did you use to teach Museum Box?



Would additional instruction make you feel comfortable with using Museum Box for lessons or allowing students to turn in projects with Museum Box?

| yes | 7 | 4% |
|-----|---|----|
| no  | 2 | 1% |

4 5



Are you open to using Museum Box to supplement your lessons?



| our lessons? |     |   |    |
|--------------|-----|---|----|
|              | yes | 8 | 5% |
|              | no  | 1 | 1% |
|              |     |   |    |
|              |     |   |    |
|              |     |   |    |
|              |     |   |    |

Are you open to having students create projects in Museum Box to demonstrate skills and subject knowledge?



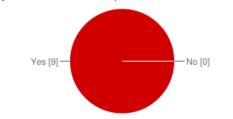
| in mast | call box to achieve sking | and Subject knowledge: |    |
|---------|---------------------------|------------------------|----|
|         | yes                       | 9                      | 6% |
|         | no                        | 0                      | 0% |
| 0]      |                           |                        |    |
|         |                           |                        |    |

Did you find the Museum Box tutorials helpful?



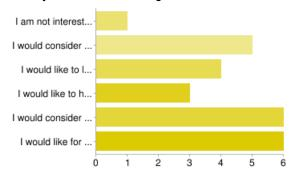
| yes<br>no | 9<br>0 | 6%<br>0% |
|-----------|--------|----------|
|           |        |          |
|           |        |          |

Did you find the Wiki site helpful?



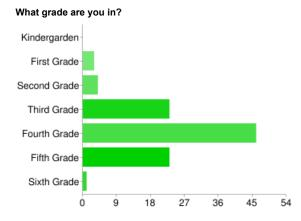
| Yes | 9 | 6% |
|-----|---|----|
| No  | 0 | 0% |

#### Would you be interested in using Museum Box and other Web 2.0 tools in your classroom? Check all that apply.



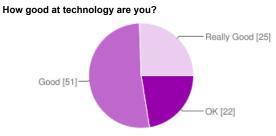
| I am not interested in using Web 2.0 tools   | 1                | 1  |  |
|--|------------------|----|--|
| I would consider using Museum Box and tools like it                                  | 5                | 5  |  |
| I would like to learn more about Museum Box and tools like it                        | 4                | 4  |  |
| I would like to have more tutorials available for Web 2.0 tools                      | 3                | 3  |  |
| I would consider using Museum Box and other Web 2.0 tools to assist with instruction | 6                | 6  |  |
| I would like for my students to use Museum Box and other Web 2.0 tools for projects  | 6                | 6  |  |
| People may select more than one checkbox, so percentages may add up to more that     | 100 <sup>0</sup> | %. |  |

# **Student Questions**



| Kindergarden | 0  | 0%  |
|--------------|----|-----|
| First Grade  | 3  | 3%  |
| Second Grade | 4  | 4%  |
| Third Grade  | 23 | 23% |
| Fourth Grade | 46 | 47% |
| Fifth Grade  | 23 | 23% |
| Sixth Grade  | 1  | 1%  |

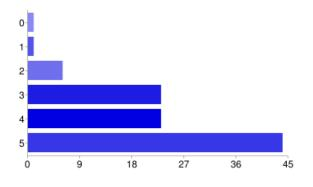
People may select more than one checkbox, so percentages may add up to more than 100%.



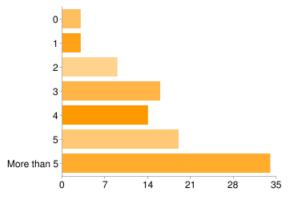
| ОК          | 22 | 14% |
|-------------|----|-----|
| Good        | 51 | 31% |
| Really Good | 25 | 15% |

#### How many days a week do you use technology in your classrooms at school?

| 0 | 1  | 1%  |
|---|----|-----|
| 1 | 1  | 1%  |
| 2 | 6  | 4%  |
| 3 | 23 | 14% |
| 4 | 23 | 14% |
| 5 | 44 | 27% |
|   |    |     |

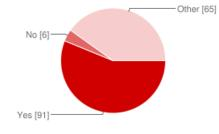


How many days a week do you use technology at home?



| 0           | 3  | 2%  |
|-------------|----|-----|
| 1           | 3  | 2%  |
| 2           | 9  | 6%  |
| 3           | 16 | 10% |
| 4           | 14 | 9%  |
| 5           | 19 | 12% |
| More than 5 | 34 | 21% |
|             |    |     |

Did you enjoy using the Museum Box program in your class?



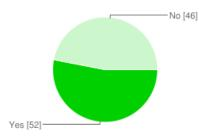
| Yes   | 91 | 56% |
|-------|----|-----|
| No    | 6  | 4%  |
| Other | 65 | 40% |

#### Have any of your teachers asked you to use Museum Box as a tool for projects in your classes?

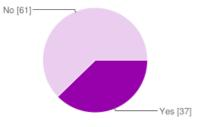
|          | no [42] | yes | 56 | 35% |
|----------|---------|-----|----|-----|
|          |         | no  | 42 | 26% |
|          |         |     |    |     |
|          |         |     |    |     |
|          |         |     |    |     |
|          |         |     |    |     |
|          |         |     |    |     |
| 1501     |         |     |    |     |
| yes [56] |         |     |    |     |
|          |         |     |    |     |

#### Do you already use Web 2.0 tools like Museum Box?

| <br>Yes | 52 | 32% |
|---------|----|-----|
| No      | 46 | 28% |

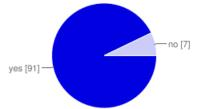


Have you ever created a project in Museum Box before?



| Yes | 37 | 23% |
|-----|----|-----|
| No  | 61 | 38% |
|     |    |     |
|     |    |     |

Would you enjoy using tools like this as part of your classroom learning and projects




| of your class | sroom learning and projects? |    |     |
|---------------|------------------------------|----|-----|
|               | yes                          | 91 | 56% |
|               | no                           | 7  | 4%  |
| [7]           |                              |    |     |
|               |                              |    |     |
|               |                              |    |     |
|               |                              |    |     |

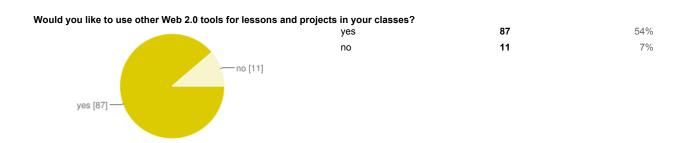
Would you like more instruction on how to use Museum Box to make you feel more comfortable about using it for learning and projects?



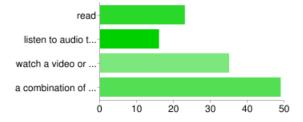
Do you have access to a computer at home?



| yes | 93 | 57% |
|-----|----|-----|
| no  | 5  | 3%  |



When learning new tools, how would like to learn them? Check all that apply.



| read                       | 23 | 23% |
|----------------------------|----|-----|
| listen to audio tutorial   | 16 | 16% |
| watch a video or animation | 35 | 36% |
| a combination of the above | 49 | 50% |

People may select more than one checkbox, so percentages may add up to more than 100%.

17

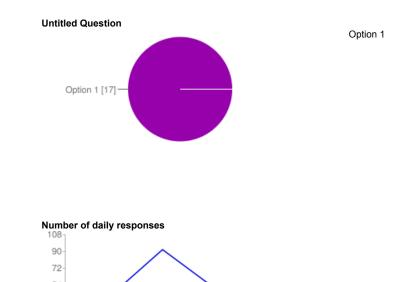
10%

## Thank you!

Thank you for your time and help. Please feel free add any additional comments or suggestions for us

#### **Questions and comments?**

:) Cool ideas! neato!





Number of responses without dates: 55